Wire-EDM: A potential manufacturing process for gamma Titanium aluminides in future aero-engines

S Anurag

Department of Mechanical Engineering, University of Alabama, AL USA

Article Info

Article history: Received 25 January 2016 Received in revised form 20 February 2016 Accepted 28 February 2016 Available online 15 March 2016

Keywords

Titanium Aluminides, TiAl, Machining, Wire-EDM, Broaching.

Abstract

Intermetallic TiAl-based alloys represent an important class of light weight and high temperature structural materials, ideal for future aircraft engines, and can replace the extensively used Nickel based super alloy Inconel 718. However, due to their improved strength, the manufacturing of components from conventional machining processes is nearly impossible and results in high tool wear. Advancements in wire electric-discharge-machining (wire-EDM) technology has made it possible of machining hard materials with accuracy, confirming to quality standards, meeting production targets, ina flexible and inexpensivemanner. In Germany, recent research on wire-EDM of Inconel 718 hasshown negligible white layer and an acceptable fatigue performance, for fir tree slot production in jet engines. This paper analyzes the feasibility of wire EDM as the machining process for gamma Titanium aluminides for future jet engine components.

1. Introduction

Todays and future aircraft and aero engine designs are driven by continuous improvement following the objectives set by the Advisory Council for Aviation Research in Europe in terms of lightweight materials on aircraft and engines, more efficient engine designs with increased bypass ratio, enhanced thermal efficiency, aerodynamic performance and compact light weight design [1]. This requires increased pressure ratio leading to higher combustion temperatures and higher mechanical loads on components. Development of enhanced materials, therefore, is paramount for advanced aero engines to meet high strength level at elevated temperatures to support higher compression rates and higher gas temperatures for increased engine fuel efficiency and emission controls.

Nickel and Titanium based alloys are widely used in turbomachinery for their low strength to weight ratios, corrosion resistance, low thermal expansion and heat resistant properties. Due to the extreme thermo-mechanical loads in turbomachinery components, Nickel based super alloy Inconel 718, for decades, is widely used in gas turbines and aerospace engines because of its excellent mechanical properties from cryogenic to elevated temperatures (<650 °C). The Titanium based lightweight intermetallic gamma titanium aluminides, known for their higher strength to weight ratio, oxidation and corrosion resistance at high temperatures, are viewed as a possible replacement for Inconel [2]. Titanium aluminides represent an important class of alloys with a unique setof mechanical properties and can lead to substantial payoffs in theautomotive industry, power plant turbines and aircraft engines.

Around30 years of intensive research has achieved the maturity level of TiAl-based alloys that insufficient to consider this class of materials for critical rotating components incommercial jet engines [3]. The outstanding thermo-physical properties of thesealloys mainly result from strongly ordered structure, involving high meltingpoint, low density, high elastic modulus, low diffusion coefficient, good structural stability, good resistance against oxidation and corrosion and highignition temperature when compared to conventional titanium and Nickel based alloys. Fig. 1

Corresponding Author,

E-mail address:sanurag@eng.ua.edu; Phone No—001-205-235-0892 All rights reserved: http://www.ijari.org Illustrates temperature dependence of specific strength of various groups of commonly known alloys [3].TiAl-based alloys shows superior specific strength-temperature properties in comparison with classical titanium alloys, steels and especially nickel based alloysin the temperature range from 500 to 900 °C [4, 5].

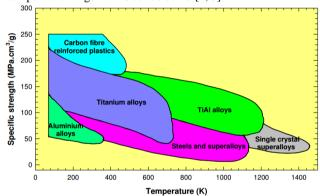


Fig.1Temperature dependence of specific strength of various groups of alloys [3]

Table 1 compares qualitatively the properties of Nickel based super alloy Inconel 718 for applications in the aircraft industry and evidently the intermetallic TiAl-based alloys exhibit the highest near term applications in future aircraft engines.

Table 1. Comparison of Inconel and Titanium aluminides

Properties	Inconel 718	TiAl
Density (g/cc)	8.44	~ 4.0
Yield strength (GPa)	0.46	0.4 - 0.8
Working Temp (C)	<650	<900

Whilst their specific strength is higher than that of competing materials, the room-temperature ductility is poor for most TiAlbased alloys. The other major problem arising from their high strength is poor manufacturability to form a component from traditional cutting techniques, such as milling, turning, grinding, that result in high tool wear and incurs astronomical costs in terms of time and money.

The aim of the present work is to review currently used machining method broaching (for Inconel)and compare it with emergingwire EDM (for potential TiAl alloys). To incorporate these outstanding materials in jet engines, the aerospace industry must be convinced about the safe manufacturing of parts in compliance with the critical

safety regulations primarily concerned with surface integrity and the engine fatigue life. For critical parts used in engines, the adopted manufacturing process should produce parts that are dimensionally accurate with acceptable surface finish, on a macro level. On the micro level, the process must be evaluated for fatigue life and surface integrity parameters, such as micro hardness values, presence of white layers and the magnitude of residual stresses in the subsurface.

2. Broaching

Among machining operations, broaching is an old but important process capable of producing all imaginable profiles unachievable by other machining processes such as rectangular slots, keyways, guideways, splines, gears and turbine blade hubs for aircraft engines, with repeatable and reliable accuracy. Fig. 2 shows a broach, a multiple point cutting tool with several rows of teeth, each slightly larger than its predecessor and as it moves past the workpiece, all roughing, semi finishing and finishing steps are accomplished in a single stroke of machine. As it eliminates additional finishing operations, the surface integrity of the broached component is directly determined by the process itself [6-12].

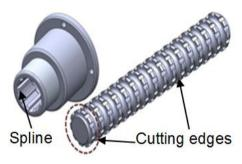


Fig. 2 Spline cut from broach tool with multiple cutting edges Broaching has been used for cutting complicated fir tree slots in jet engines. In past, due to a lack of alternative, manufacturers had to live with the following limitations of this process that rendered it a costly operation:

Long lead times: Most broaching tools are specially designed and procured therefore manufacturing lead times are high for custom made broaches.

High cost for limited production: Broaching is economical only for mass production, incurs astronomical costs for limited production.

Tool wear: For machining superalloys, tool wear [13-19] is common problem resulting in spending enormous amount of time and money in re sharpening of tools (Fig. 3).

Inflexible: Major drawback; one set of broaching tools can be used only for a specific profile and cannot adapt to design modifications in the cutting profile which is a common practice for continuous improvement in the existing products.

High investment: Broaching machines and tools are a big investment and occupy large floor space depending on the machine stroke that can be 10 feet long.

3. Wire Electro Discharge Machining (Wire-EDM)

Developed in late 1960s, wire EDM is a process where a continuously travelling wire is used for through sectioning of a workpiece following a computer controlled contour (Fig. 4); the largest applications has been in the mould and die industry for producing the complex shapes of hard cutting tool materials. The early development work was focused on determining preferred operating parameters [20-22], however, in the past decade, with the innovations in process monitoring capabilities and equipment improvement, the industrial/academic exploration of wire-EDMis exploding in turbomachinery sector involving Nickel based superalloys and Titanium alloys [23-33].




Fig. 3 Tool wears in orthogonal cutting of Inconel [19]

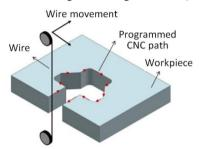


Fig. 4 Mechanism of wire-EDM

The unique advantages of the process that qualify it to replace traditional machining processes for difficult-to-cut materials are:

No tool wear: No mechanical contact between wire and the workpiece as cutting is achieved through sparks in a tank of dielectric fluid simultaneously cooling the process and flushing the cut material. In the absence of tool wear, the last part is identical to the first part making the process highly reliable.

No dependence on material properties: Material removal is achieved from electric sparks, so, as long as work material is electrically conductive, hard or soft, it can be cut with ease, for example, carbide, Inconel, tool steels, stellite, titanium, etc.

Adaptable to changes: Amendments in the cutting profiles are quick, convenient and inexpensive; requires simply loading the modified program file that can be downloaded or emailed.

Accuracy & finish: Computer controlled wire path produces highly accurate parts with extremely fine finish thereby eliminating subsequent finishing processes (Fig. 5).

Stress free & burr free: Non-contact nature of metal removal eliminates mechanical distortion to produce burr free & perfectly straight edges even for thin parts.

Inexpensive: Wire EDM is economical for small batch size as well as mass production, can be operated 24 hours with full automation and demands low investment in terms of manpower, machine cost and floor space requirements.



Fig. 5 Fir tree slots by a) broaching and b) wire-EDM [33]

4. Research on Inconel: Broaching vs. wire-EDM

4.1 Surface Integrity

In 2008, Aspin wall et al., in UK [26] reported preliminary experimental work with 'minimum damage' wire-EDMmachine to investigate workpiece surface integrity of Inconel 718; the observed non uniform white layers from roughing cut decreased steadily with successive trim cuts and near damage free surfaces (essentially zero white layer) were produced after 4 finishing passes (Fig. 6). The workpiece surface roughness was acceptable and cross sectional micrographs revealed no obvious signs of subsurface microstructural alterations or thermal degradation. In further work by Klocke et al. in 2012, in Germany [29], the reliability and repeatability of a 3 pass wire-EDMstrategy (rough, finish and polish cuts) developed for Inconel 718 was investigated with groundbreaking success. The cross sectional evaluation of the final cut surfaces (<0.8 µm Ra), showed no evidence of white layer formation, cracking, porosity, phase transition or microstructural alterations.

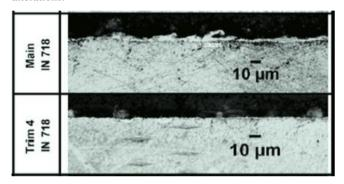


Fig. 6White layers in main cut eliminated in fourth trim cut, Inconel [26]

4.2Fatigue performance

Later, in 2014, high cycle fatigue bending (HCFB) tests were carried out by Welling in Germany [34] to compare the performance of the optimized wire-EDMtechnology against broaching of Inconel 718. The samples, test setup and test results are shown in fig. 7, fig. 8 and fig. 9 respectively.

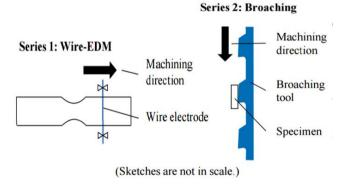


Fig. 7 Preparation of fatigue test samples for wire EDM and broaching [34]

The conclusion of the surface integrity and fatigue analysis of wire-EDM compared to broaching for demanding jet engine components made of Inconel 718.

While the mechanical behavior of the conventional manufacturing processes brings directional properties into the surfaces withdetected grain deformations, the wire-EDMed surfaces are isotropic. The high cycle fatigue tests showedfailure moments in the same magnitude for the broached and wire-EDMed specimen. This result confirms that up-to-date wire-EDM machine tool technologies

are capable of generating surface integrities and accompany fatigue resistant surfaces which are comparable with conventionally manufactured surfaces. Especially for the manufacturing of the demanding production of fir tree slots, the research exhibits that wire-EDM is a potential alternative to the broaching process even in terms of the component strength



Fig. 8 High cycle fatigue bending test setup for wire-EDM samples and broached samples [34]

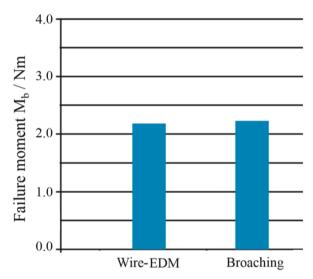


Fig. 9 Comparable fatigue failure moment for wire-EDM samples and broached samples [34]

The 'minimum damage' cutting of various nickel and titanium alloys has been demonstrated lately, however, producing acceptable surfaces in gamma titanium aluminides using EDM anda study of machining induced fatigue comparing broaching and wire EDM has not been reported so far.

5. Conclusions

The material properties of gamma Titanium aluminides were reviewed against traditional Inconel 718 to emphasize these alloys as potential materials for future aircraft engines. Poor machinability is a major concern and traditional machining processes are incapable of producing commercial parts. Recent research results on employing wire EDM as the machining process for producing fir tree slots in Inconel 718 were analyzedand compared with traditional broaching. In terms of part accuracy, surface finish, surface integrity and fatigue performance, up-to-date wire EDM machine is able to produce quality commercial parts. Research efforts have been confined to Germany and UK only and machining of TiAl using latest wire EDM machine setup have not been reported lately. More research efforts on TiAlare required in the USA to establish wire EDM as preferred machining process for fir tree slots and other components in jet engines.

Acknowledgment

Author thanks Dr. Y.B. Guoat The University of Alabama for his motivation in pursuing research in the evolution of materials and relevant manufacturing processes for future aero engine parts.

References

- [1] Flightpath 2050, Europe's Vision for Aviation: maintaining global leadership and serving society's needs," Publications Office of the European Union, Luxembourg, ISBN: 978-92-79-19724-6, 2011.
- [2] BP Bewlay, M Weimer, T Kelly, A Suzuki, PR Subramanian, I Baker, M Heilmaier, S Kumer, K. Yashimi (Eds.), Intermetallic-based alloys-science, technology and applications, MRS Symposium Proceedings, 1/516, 49, 2013.
- [3] Leyens C, Peters M. Titanium and titanium alloys -Fundamentals and applications. Wiley-VCH Verlag GmbH & Co. KGaA, Weinheim, 2005
- [4] AUSTIN, C. M. Current status of gamma Ti aluminides for aerospace applications. Curr. Opin. Solid State Mat. Sci., 4, 1999, 239-242.
- [5] LORIA, E.A. Gamma titanium aluminides as perspective structural materials. Intermetallics, 8, 2000, 1339-1345.
- [6] Schulze V, Meier H, Strauss T, Gibmeier J. High Speed Broaching of Case Hardening Steel SAE 5120, 5th CIRP International Conference on High Performance Cutting. Procedia CIRP, 1, 2012, 431-436.
- [7] Schulze V, Boev, N, Zanger F. Numerical investigation of the changing cutting force caused by the effects of process machine interaction while broaching, 3rd CIRP Conference on Process Machine Interaction, Procedia CIRP, 4, 2012,139-144.
- [8] Ozturk Budak, Modeling of broaching process for improved tool design, Proceedings of IMECE'03, ASME International Mechanical Engineering Congress & Exposition, 2003, 1-11.
- [9] Vogtel P, Klocke F, Puls H, Buchkremer S, Lung D. Modelling of process forces in broaching Inconel 718, 14th CIRP Conference on Modeling of Machining Operations (CIRP CMMO), 2013, 409-414.
- [10] Schulze V, Zanger F, Boev N. Numerical Investigations on Changes of the Main Shear Plane while Broaching, 14th CIRP Conference on Modeling of Machining Operations (CIRP CMMO), Procedia CIRP, 8, 2013, 245-250.
- [11] Schulze V, Osterried J, Strauß T. FE analysis on the influence of sequential cuts on component conditions for different machining strategies, 1st CIRP Conference on Surface Integrity (CSI), 2012, 318-323.
- [12] Schulze V, Osterried J, Strauß T, Zanger F. Analysis of surface layer characteristics for sequential cutting operations, HTM Journal of heat treatment and materials, 67, 2012, 347-356.
- [13] Ya P. Kochetkov, Yu A. Kochetkov. Radial deformation of circular-broach teeth, Mach. Tooling XLIII, 10, 1972, 32–35
- [14] V Sajeev, L Vijayaraghavan, URK Rao. Effect of tool—work deflections on the shape of a broached hole, Int. J. Mech. Eng. Educ., 28/1, 2000, 88–92
- [15] VS Belov, SM Ivanov, Factors affecting broaching conditions and broach life, Stanki I Instrum., 45/11, 1974, 31-33.
- [16] E. Kuljanic, Cutting force and surface roughness in broaching, Ann. CIRP, 24/1, 1975, 77–82
- [17] B.S. Voskoboinikov, Effect of vibration on surface finish in internal broaching, Tooling, 41/7, 1970, 6–10.
- [18] NF Suchkov VN Latyshev, Effects of coolant on surface finish in broaching, Mach. Tooling, 44/12, 1973, 49–50.
- [19] Vogtel P, Klocke F, Lung D, High Performance Machining of Profiled Slots in Nickel-Based-Super alloys. Procedia CIRP 14, 2014, 54–59.

- [20] MS Hewidy, TA El-Taweel, MF El-Safty, Modelling the Machining Parameters of Wire Electrical Discharge Machining of Inconel 601 Using RSM, Journal of Materials Processing Technology, 169, 2005, 328–336
- [21] R Ramakrishnan, L Karunamoorthy. Modeling and Multi-Response Optimization of Inconel 718 on Machining of CNC WEDM Process, Journal of Materials Processing Technology, 207, 2008, 343–349
- [22] S Sarkar, S Mitra, B Bhattarcharyya. Parametric Analysis and Optimization of Wire Electrical Discharge Machining of γ-Titanium Aluminide Alloy, Journal of Materials Processing Technology, 159, 2005, 286–294
- [23] M.T. Antar, S.L. Soo, D.K. Aspinwall, M. Cuttell, R. Perez, A.J. Winn. WEDM of Aerospace Alloys Using 'Clean Cut' Generator Technology, Proceedings of the 16th International Symposium on Electromachining (ISEM XVI), 2010, 285–290.
- [24] MT Antar, SL Soo, DK Aspinwall, D Jones, R Perez. Productivity and Workpiece Surface Integrity when WEDM Aerospace Alloys Using Coated Wires, Procedia Engineering, 19, 2011. 3–8
- [25] MT Antar, SL Soo, DK Aspinwal, C Sage, M Cuttell, R Perez, AJ Winn, Fatigue Response of Udimet 720 Following Minimum Damage Wire Electrical Discharge Machining, Materials and Design, 42, 2012, 295–300.
- [26] DK Aspinwall, SL Soo, AE Berrisford, G Walder. Work piece Surface Roughness and Integrity after WEDM of Ti-6Al-4V and Inconel 718 Using Minimum Damage Generator Technology, Annals of CIRP, 57/1, 2008, 187–190
- [27] IS Jawahir, E Brinksmeier, R M'Saoubi, DK Aspinwall, JC Outerio, D Meyer, D Umbrello, AD Jayal. Surface Integrity in Material Removal Processes: Recent Advances, CIRP Annals Manufacturing Technology, 60/2, 2011, 603–626
- [28]F Klocke, D Welling, J Dieckmann. Comparison of Grinding and Wire-EDM Concerning Fatigue Strength and Surface Integrity of Machined Ti6Al4V Components, Procedia Engineering, 19, 2011, 184–189.
- [29] F Klocke, D Welling, J Dieckmann, D Veselovac, R Perez, Developments in Wire-EDM for the Manufacturing of Fir Tree Slots in Turbine Discs Made of Inconel 718, Key Engineering Materials, 504–506, 2012, 1177–1182.
- [30] F Klocke, D Welling, A Klink, D Veselovac, T Nöthe, R Perez, Evaluation of Advanced Wire-EDM Capabilities for the Manufacture of Fir Tree Slots in Inconel 718, Procedia CIRP, 14, 2014, 430-435.
- [31] F Klocke, M Zeis, A Klink, D Veselovac. Technological and Economical Comparison of Roughing, Strategies Via Milling, Sinking-EDM, Wire-EDM and ECM for Titanium- and Nickel-Based Blisks, CIRP JMST, 6/3, 2013, 198–203.
- [32] L Li, YB Guo, XT Wei, W Li. Surface Integrity Characteristics in Wire-EDM of Inconel 718 at Different Discharge Energy, Procedia CIRP, 6, 2013, 221–226.
- [33] SL Soo, MT Antar, DK Aspinwall, C Sage, M Cuttell, R Perez, AJ Winn. The Effect of Wire Electrical Discharge Machining on the Fatigue Life of Ti–6Al–2Sn–4Zr–6Mo Aerospace Alloy," Procedia CIRP, 6, 2013, 215–219
- [34] D Welling. Results of Surface Integrity and Fatigue Study of Wire-EDM compared to Broaching and Grinding for demanding Jet Engine Components Made of Inconel 718, Procedia CIRP, 13, 2014, 339–344.